

## China Reinsurance (Group) Corporation (1508.HK) 2017 Interim Results Announcement

August 2017

### Disclaimer



By attending the meeting including this presentation or reading materials related to this presentation, you are agreeing to be bound by the following restrictions:

- This presentation has been prepared by China Reinsurance (Group) Corporation (hereafter referred to as "China Re Group" or the "Company"). No representation or warranty, expressed or implied, is given as to the fairness, accuracy, completeness or correctness of any information contained herein and they should not be relied upon as such. The Company shall have no liability whatsoever (in negligence or otherwise) for any loss howsoever arising from this presentation or its contents or otherwise arising in connection with this presentation. The information contained herein may be updated, refined, revised, verified or modified, or subject to material changes.
- This presentation is based on economic, regulatory, market and other conditions as they exist on the date hereof. You should understand that future developments may potentially affect the information contained in this presentation and that the Company shall have no obligation to update, revise or reaffirm the information set forth in this presentation.
- The information contained herein includes certain forward-looking statements or those that possibly of a forward-looking nature. Such statements typically contain the words "will", "expects", "anticipates", and similar expressions. Forward-looking statements are related to future events or are subject to future happenings, and hence involving risks and uncertainties. Given these uncertainties, such forward-looking statements should not be relied upon. The Company shall have no liability to update the forward-looking statements or revise the forward-looking statements to reflect future events or developments.

This presentation and the information contained herein are for your reference only and may not be copied or distributed to any others, in whole or in part.

### Agenda





# Maintained a stable leading market position with solid and improving operating performance



1	Rapid growth of premium income	<ul> <li>The gross written premiums of the Group maintained a growth of 34.7%         <ul> <li>The P&amp;C reinsurance business stabilized and achieved positive premium growth with the yoy premium income increase of 3.2%. Facultative reinsurance business and overseas reinsurance business enjoyed strong growth momentum</li> <li>Life and health reinsurance business<sup>1</sup> grew steadily with a 64.4% increase yoy in reinsurance premium income</li> <li>Primary P&amp;C insurance business continued to grow rapidly. Original premium income from the primary P&amp;C insurance segment rose by 18.4% yoy, outperforming the market by 4.5 ppts</li> </ul> </li> </ul>
2	Steady investment return	<ul> <li>Through our prudent and long-term investment philosophy and enhanced risk controls, we maintained steady investment return with improved investment yield</li> <li>Our annualized total investment yield<sup>2</sup> was 5.70%, up 0.95 ppts yoy, and our annualized net investment yield<sup>3</sup> was 4.59%</li> </ul>
3	Stabilized and Improved net profit	<ul> <li>Net profit attributable to shareholders of the parent company reached RMB2,954 million, up 9.4% yoy</li> </ul>
4	Solid industry leading position	<ul> <li>We maintained a solid industry position with a leading market share in both P&amp;C reinsurance and life and health reinsurance markets in China</li> <li>Our primary P&amp;C insurance business reached a market share of 3.53%, up 0.14 ppts yoy, and sustained as one of the top 6 players in the industry</li> </ul>
5	Sufficient solvency adequacy	<ul> <li>The core and aggregated solvency adequacy ratios of the Group were 199%</li> <li>The aggregated solvency adequacy ratio of Group Company (on a standalone basis) was 563%</li> <li>The aggregated solvency adequacy ratio of China Re P&amp;C, China Re Life, China Continent Insurance was 207%, 223% and 294%, respectively</li> </ul>
Notes: 1. Life	and health reinsurance busin	ess refers to China Re Life

2. Annualized total investment yield = total investment income/ average of investment assets as at the beginning and end of the period x 2.

3. Annualized net investment yield = net investment income/ average of investment assets as at the beginning and end of the period x 2



## **Operating highlights**

### **Major clients strategy**

- Entered into strategic partnership agreements with Inner Mongolia, Tibet, Chongqing and other provincial governments
- Advancing strategic cooperation with over 10 provincial governments and enterprises

### **Catastrophe system**

- Established China Reinsurance Catastrophe Research Center
- China Re P&C launched China Earthquake Risk and Insurance Laboratory together with partners
- Launched catastrophe insurance projects in 13 cities

### **Inter-segment synergy**

- Asset liability coordination mechanism performed effectively, providing strong support for China Re Life's savings-type business growth
- Connected investment with insurance underwriting. Some investment projects successfully brought premium income to China Continent Insurance

"One-Three-Five" Strategy Achieved Progress

### **New platforms**

- Proactively explored ways to support the "Belt and Road" Initiative
- China Re P&C and Huatai Insurance Agency participated in the launch of Shanghai Inherent Defect Insurance(IDI) Platform

### **Digital China Re**

- IT planning project has been launched
- A dual-track "traditional + innovative" mode focusing on existing system optimization and frontier technological applications
- NCR system (our reinsurance core business system) proceeded smoothly

### **Overseas business**

- The Singapore Branch effectively developed our APAC market business, with the proportion of reinsurance premium income from Asian international business rising to 50.6% from 34.7% yoy
- Reinsurance premium income from overseas business increased considerably by 12.0%
- Took initiatives in exploring quality businesses with good underwriting results



## Innovative breakthroughs

### "Belt and Road" Initiative

- Signed strategic cooperation agreement with China Security Community
- Launched kidnap & ransom insurance, and accident insurance for overseas staff as part of our efforts to develop a national brand of "China Citizens and China Insurance"

### **Strategic transformations**

- Reinsurance business: "Data + Technologies + Services"; improve customer services through client manager system
- Primary insurance business: client-oriented strategic transformation with launch of the CICS program (China Continent Insurance Core Strategy program)

### Catastrophe database platform

- Signed strategic cooperation agreement with China Meteorological Administration and China Earthquake Administration for comprehensive cooperation over data and technologies
- Explore to build an industry catastrophe database platform, commenced research of China's own catastrophe model and accelerated catastropherelated products development

### **Product innovations**

- China Re P&C further expanded its coverage by developing China's first-ever income insurance product in the form of "insurance + futures + reinsurance" jointly with its primary insurance clients
- China Re P&C launched China's first comprehensive liability insurance for applications of new materials jointly with its primary insurance clients
- China Continent Insurance launched China's first-ever aircraft residual value insurance policy
- China Re Life reviewed the development of personal insurance products over the past 20 years and supported its clients to develop dedicated wealth management insurance products; helped clients develop or upgrade over 14 products, including critical illness, middle-end medical care and principal-guaranteed insurance for self-drive travelers

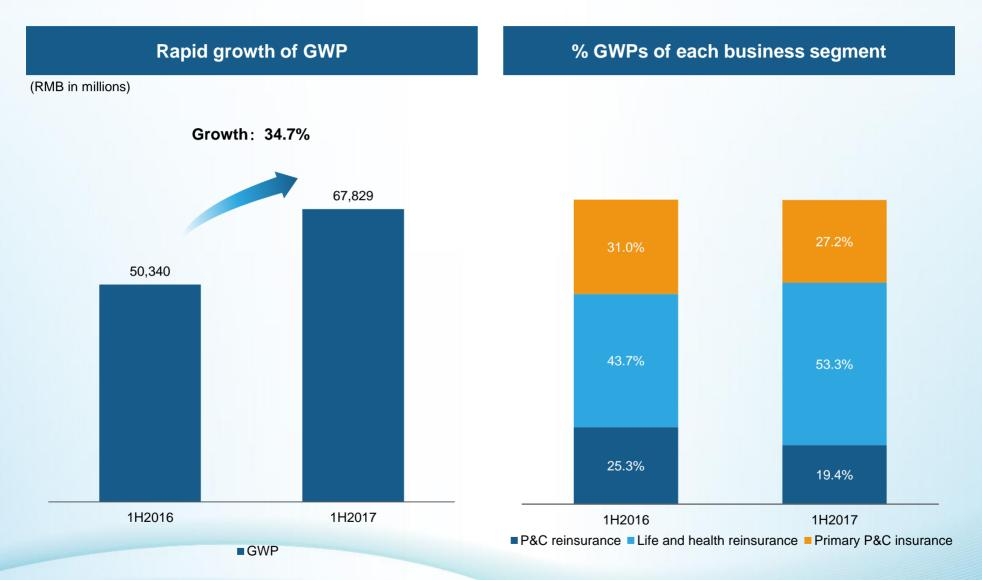
## Agenda







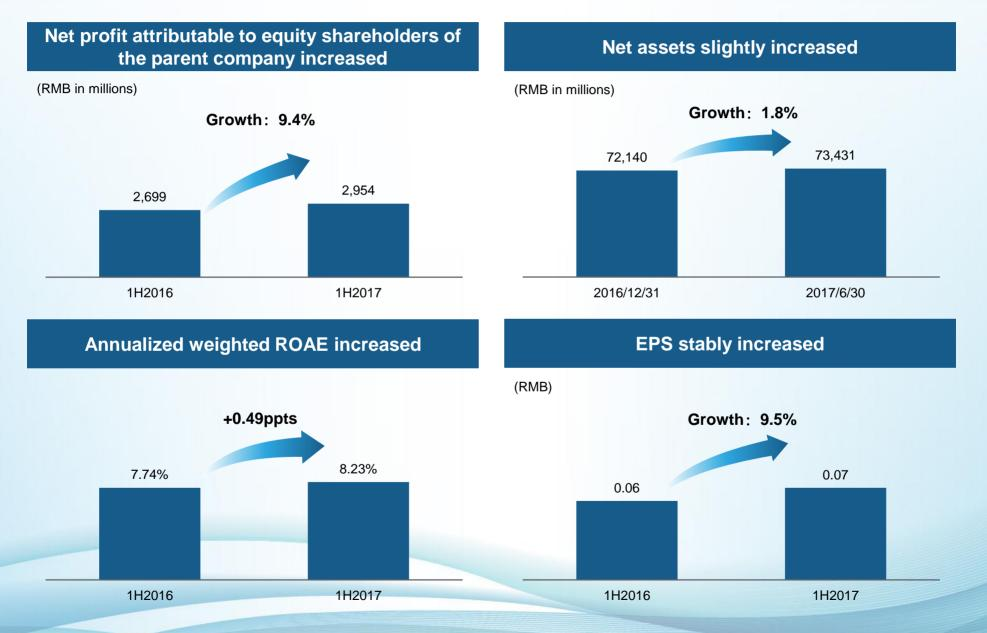
## **Overview of the Financial Performance(1/2)**



Notes: Percentage of GWPs is calculated as segment GWPs/ the Group's consolidated GWP before elimination



### **Overview of the Financial Performance (2/2)**



## Agenda

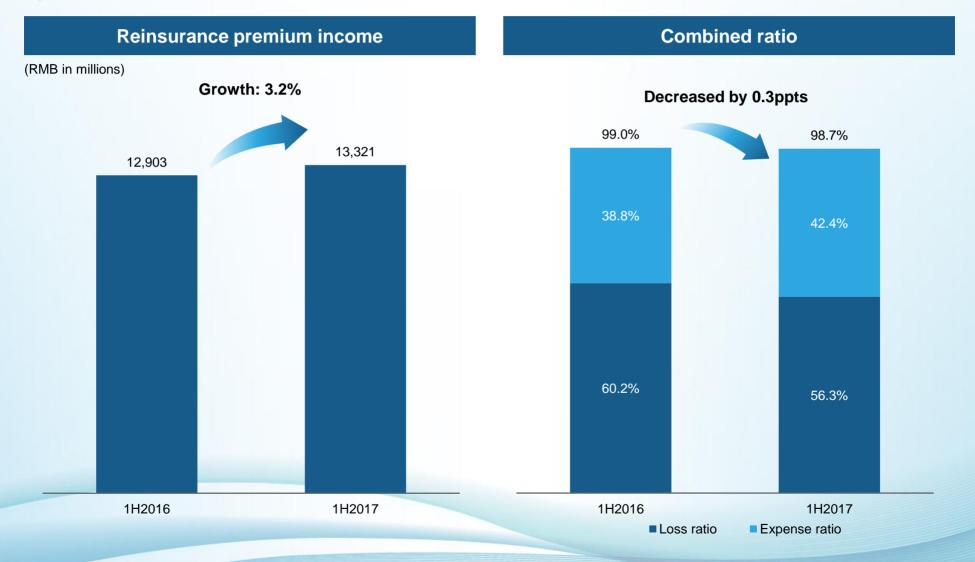






## P&C reinsurance (1/4)

The growth of reinsurance premium income stabilized and achieved positive growth with combined ratio remained stable





## P&C reinsurance (2/4) – domestic business

Seized industry opportunities and optimized our business structure

#### Liability reinsurance

We captured opportunities arising from rapid growth of primary insurance market, made efforts to enhance expansion of liability reinsurance line. Our reinsurance premium income increased by 35.8% year-on-year to RMB1.27 billion

#### **Engineering reinsurance**

We seized opportunities brought by the "Belt and Road Initiative" and other national strategies as well as large-scale projects and continued to expand the business. Our reinsurance premium income increased by 14.5% year-on-year to RMB552 million

#### Motor reinsurance

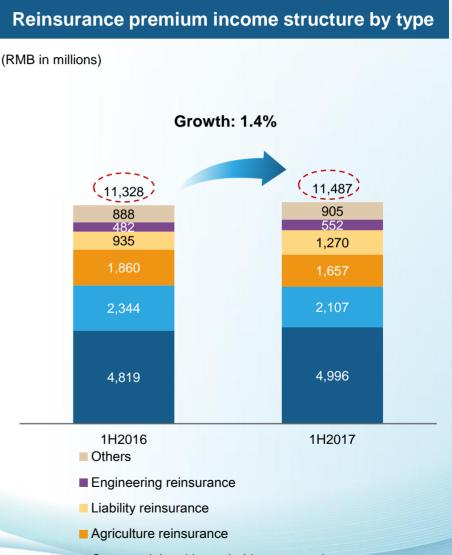
We further strengthened business cooperation with major ceding companies in China. Our reinsurance premium income increased by 3.7% year-on-year to RMB4.996 billion

### Commercial and household property reinsurance

We adjusted our business structure and enhanced the screening process of high-risk business and exerted strict control over business quality and accumulation of catastrophe liability. Our reinsurance premium income decreased by 10.1% year-on-year to RMB2.107 billion

#### Agriculture reinsurance

We exerted strict control over business quality and adjusted our business structure. Our reinsurance premium income decreased by 10.9% year-on-year to RMB1.657 billion

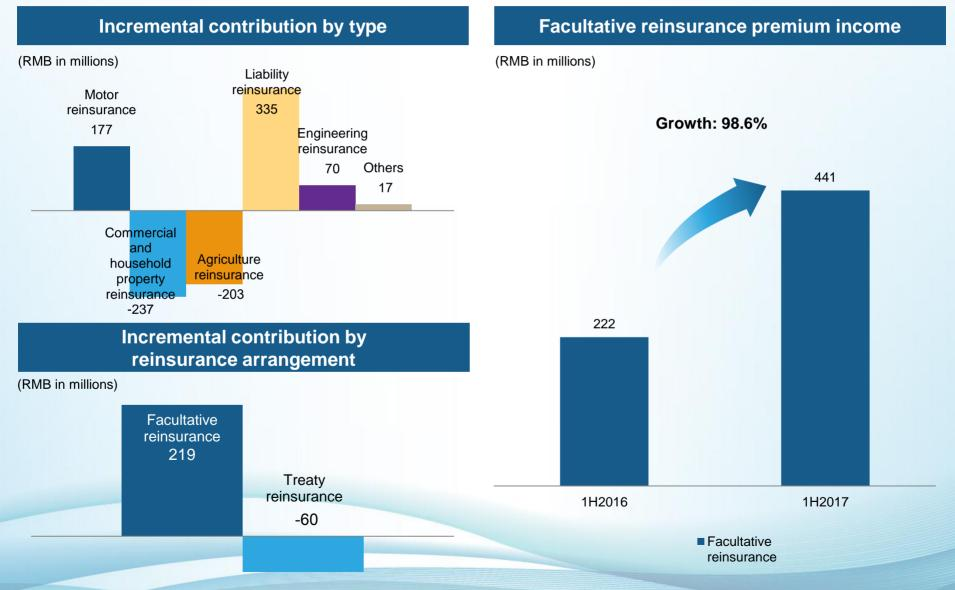


- Commercial and household property reinsurance
- Motor reinsurance



## P&C reinsurance (3/4) – domestic business

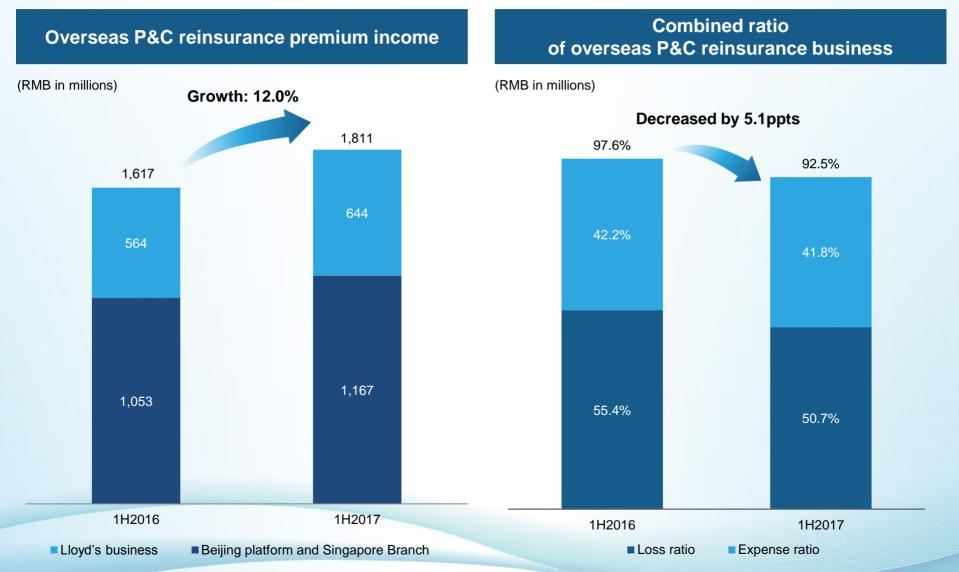
Rapid growth from liability reinsurance and facultative reinsurance





## P&C reinsurance (4/4) – overseas business

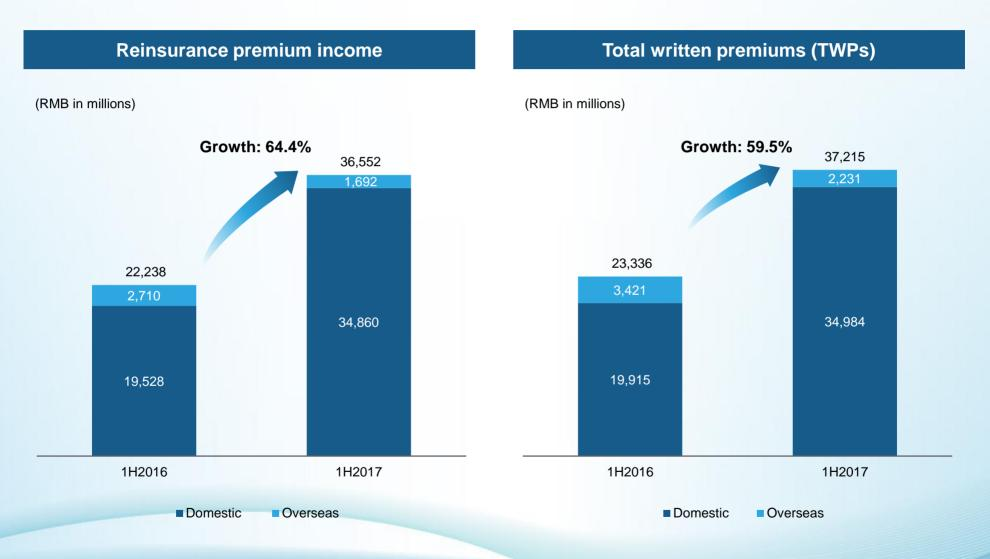
Reinsurance premium income amounted to RMB1,811 million, with a 12.0% yoy increase and a combined ratio of 92.5%





## Life and health reinsurance business (1/3)

**Robust growth in overall business** 

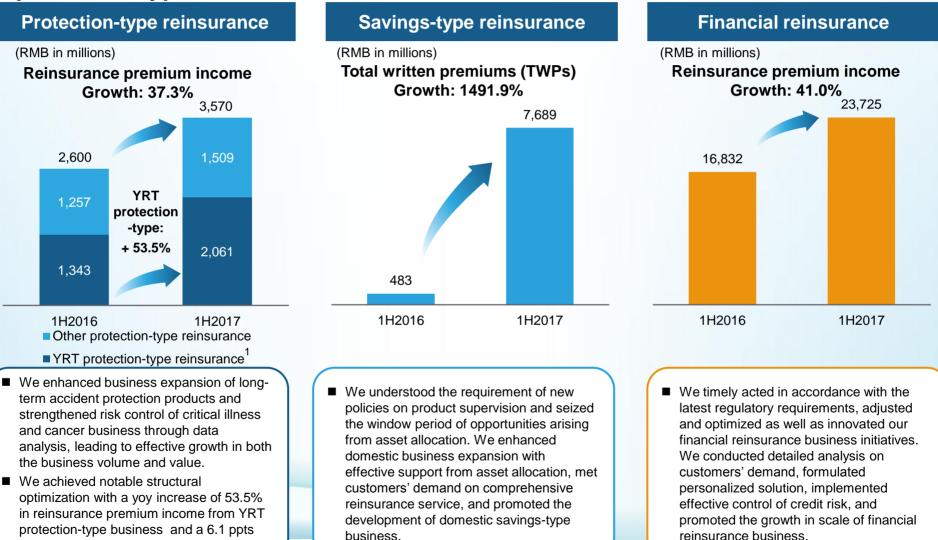


Note: Premium data on this page refers to China Re Life specifically, with TWPs including revenue from savings-type universal life reinsurance



## Life and health reinsurance business (2/3) – Domestic

## 75.7% yoy growth in domestic TWPs and further structural optimization of protection-type business



#### Note:

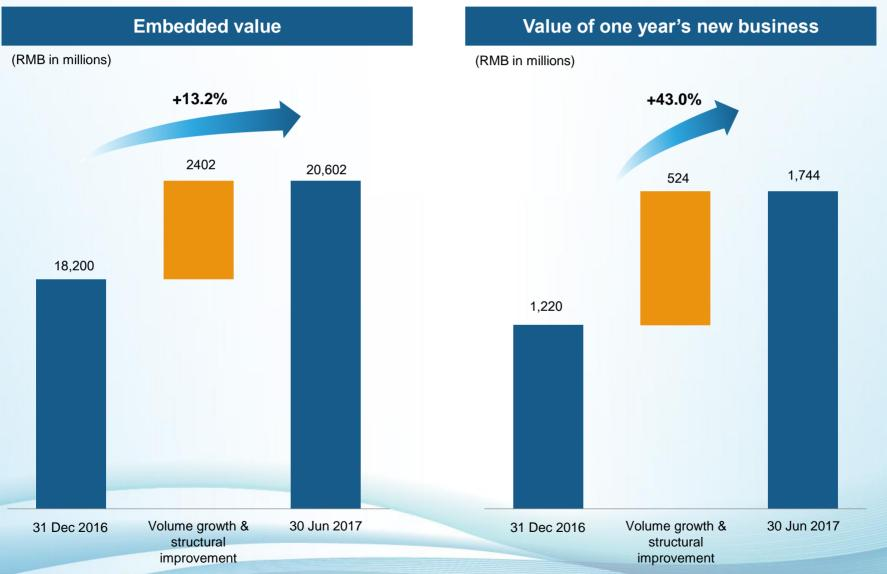
increase in representation.

- 1. YRT (Yearly Renewable Term) protection-type reinsurance: refers to yearly renewable protection-type reinsurance business, which is a kind of reinsurance arrangements entered into by ceding companies based on a certain proportion of net amount at risk at an annual rate
- 2. Premium data on this page refers to China Re Life specifically



## Life and health reinsurance business (3/3)

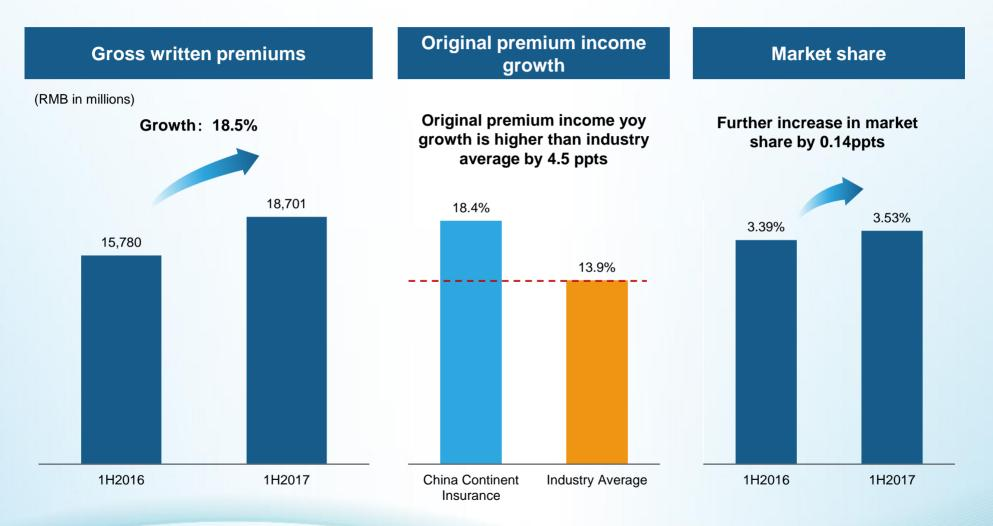
13.2% and 43.0% growth in embedded value and value of one year's new business compared to the end of 2016





## Primary P&C insurance (1/3)

Further increase in market share with the above-industry premium income growth



Note: The industrial original premium income data for the calculation of the industrial original premium income yoy growth and the market share of China Continent Insurance in the charts above are sourced from the data of P&C insurance companies original premium income in the first half of 2017 published by the CIRC



### **Primary P&C insurance (2/3)** Comprehensive development in all product business

Motor insurance: optimization of business structure with continuous healthy growth



Liability insurance: rapid growth through product innovations



Accident and short-term health insurance: rapid growth by development of innovative business



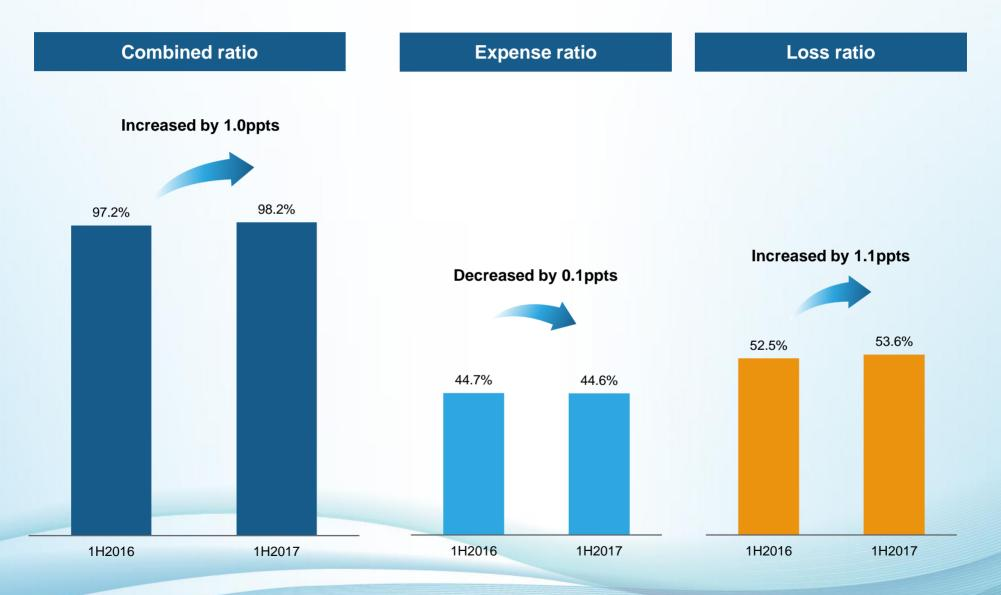






## Primary P&C insurance (3/3)

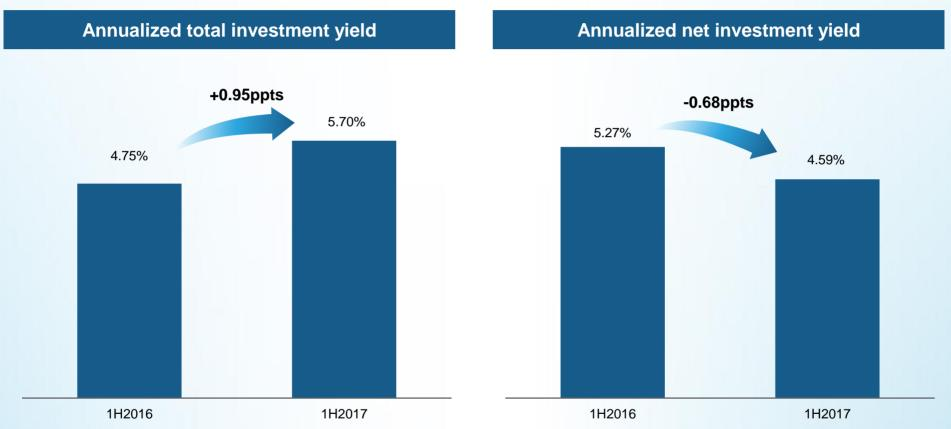
Stable combined ratio





## Asset management (1/3)

Annualized total investment yield increased while annualized net investment yield experienced a slight decrease



### Note:

1. Annualized total investment yield = total investment income / the average of investment assets as at the beginning and end of the period × 2 Total investment income = investment income + share of profit of associates – interest expenses on securities sold under agreements to repurchase

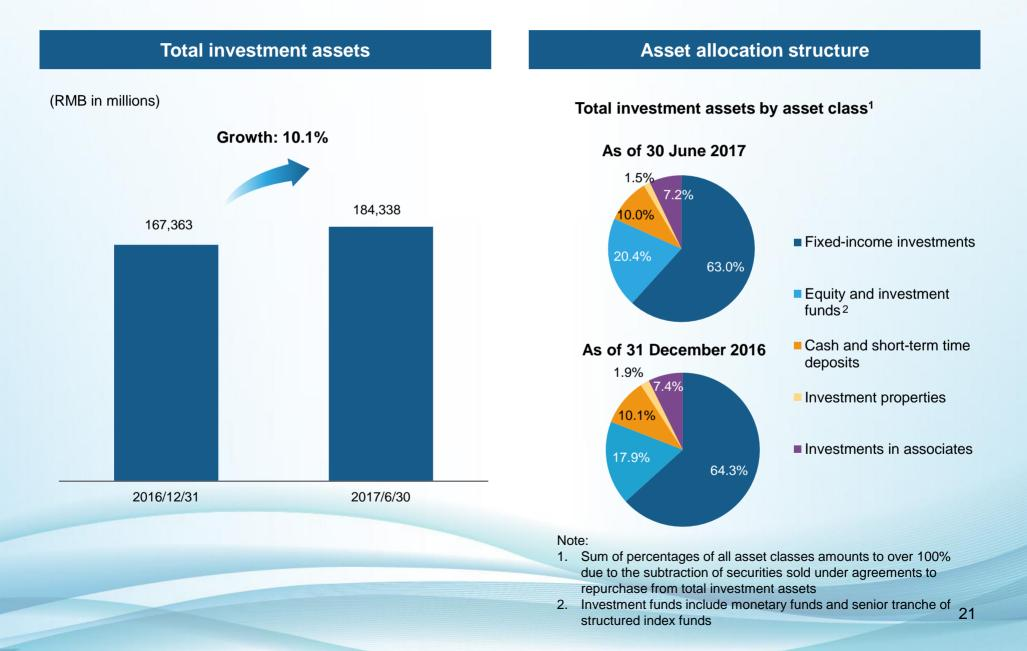
Total investment assets = cash and short-term time deposits + financial assets at fair value through profit or loss + financial assets held under resale agreements + time deposits + available-for-sale financial assets + held-to-maturity investments + investments classified as loans and receivables + policy loans + investments in associates + statutory deposits + investment property – securities sold under agreements to repurchase

2. Annualized net investment yield = net investment income / the average of investment assets as at the beginning and end of the period × 2



## Asset management (2/3)

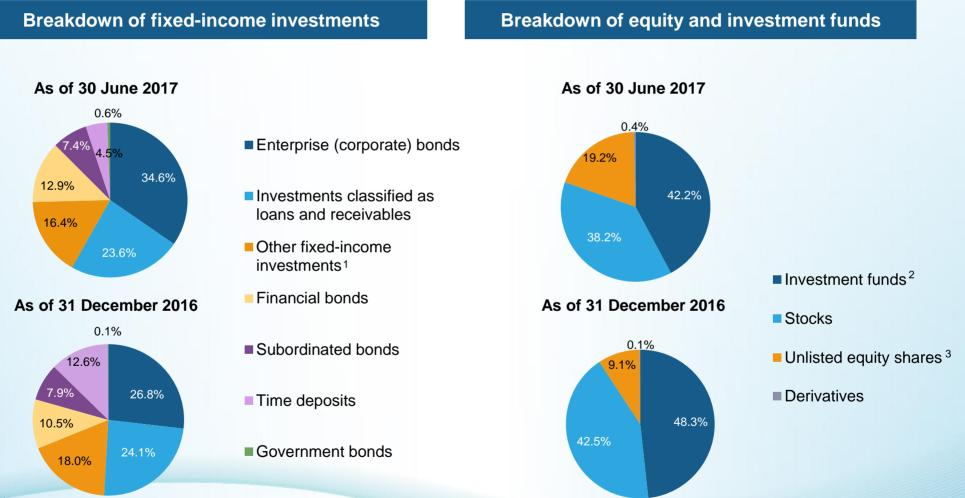
### Prudent asset allocation with a further improved investment portfolio





### Asset management (3/3)

Prudent fixed-income asset and equity investment allocation



Note:

- 1. Other fixed-income investments primarily include financial assets held under resale agreements, statutory deposits and reinsurers' share of policy loans
- 2. Investment funds include monetary funds and the senior tranche of structured index funds
- 3. Unlisted equity shares include assets management products, unlisted equity investments and equity investment schemes

### Agenda







## **Policy environment and development strategy**

### **National Financial Work Conference** Three tasks Serve the real economy Contain financial risks "4" Deepen financial reforms Economy Four principles System Return to the fundamental Notice of CIRC on purpose **Optimize structure** Market Chaos Strengthen supervision

Be market-oriented

### "1+4" Insurance **Regulatory Documents**

Notice of CIRC on Further Strengthening Insurance Supervision and Safequarding Stable Development of Insurance Industry

CIRC Guidelines on Insurance Industry's Support to Real

Notice of CIRC on the Construction of a Strict and Effective Insurance Supervision

Strengthening Insurance Supervision, Struggling against Illegal Activities and Regulating

Notice of CIRC on Further Strengthening Risk Prevention and Control of Insurance Industry

"One-Three-Five" Strategy is in line with policy requirements

**Promote "One-Three-Five**" Strategy Accelerate business layout and tap deeper into the market within each segment

Industry transformation and upgrade **Opportunities and** challenges co-exist



## **Business Outlook (1/2)**

P&C reinsurance

Capture new growth opportunities and optimize business structure

National strategy oriented business

- Develop new products exclusively to support the "Belt and Road" initiative
- Accelerate implementation of catastrophe insurance projects and database building

Domestic commercial business

- Promote facultative insurance business
- Strive for greater breakthroughs in construction inherent defects insurance, insurance on first set of major technical equipment, integrated liability insurance of the first application of new materials and short-term accident and health insurance
- Speed up the construction of development platforms for overseas business to promote the business

Life and health reinsurance

### Capture market opportunities and return to protection nature

Enhance core capabilities

- Enhance core capabilities including data analysis, product development and model innovation, assist clients to promote upgrade of critical illness and cancer products, to explore business resources
- Strengthen third-party cooperation, and nurture service capabilities of healthy management and new technology

Optimize structure and strive for breakthroughs

Improve risk tracking and quality management of protection-type reinsurance business

 Enhance business expansion of self-drive accident insurance, and actively follow social welfare protection business including critical illness insurance



## **Business Outlook (2/2)**

Primary P&C insurance

## Cope with the commercial motor second insurance premium rate marketisation reform and expand new room for growth

and short-term health insurance and liability insurance

between cost and price

Cope with the second insurance premium rate marketisation reform

Accelerate transition to customer-oriented strategies platform and technological innovation
 Speed up the implementation of CICS (China Continent Insurance's core strategy) and

Develop telesales and online sales channels, strengthen the cooperation with internet

Enrich sales model of motor insurance, increasing renewal rate and implementing linkage

Expand new room for growth of non-motor insurance businesses and developing accident

 Speed up the implementation of CICS (China Continent Insurance's core strategy) and put into force customer-oriented management

Insure compliance and achieve better performance  In the premise of business compliance, achieve both GWP and underwriting profit better than the market average

Asset management

### Comprehensively enhance investment management and risk control

Implement comprehensive risk management  Maintain a prudent investment philosophy and effectively control credit risks and significant equity market risks

Optimize allocation and strengthen synergies • Continue to optimize allocation of financial products and long-term equity investments

 Strengthen synergies between assets and liabilities as well as underwriting to promote interactions between investments and insurance business



# Q&A



## Appendix: key operating and financial data

Unit: in RMB millions (unless otherwise specified)	1H2017	1H2016	Change
Gross written premiums	67,829	50,340	34.7%
P&C reinsurance	13,321	12,903	3.2%
Life and health reinsurance	36,612	22,302	<b>64.2</b> %
Primary P&C insurance	18,701	15,780	18.5%
Net profit	3,004	2,754	9.1%
Net profit attributable to equity shareholders of the parent company	2,954	2,699	9.4%
Earnings per share (RMB)	0.07	0.06	9.5%
Annualized weighted average return on equity (%)	8.23%	7.74%	0.49ppts
Annualized total investment yield (%)	5.70%	4.75%	0.95ppts



## Appendix: key operating and financial data (cont'd)

Unit: in RMB millions (unless otherwise specified)	1H2017	1H2016	Change
Total assets	309,620	211,207	<b>46.6</b> %
Total liabilities	236,189	139,067	<b>69.8%</b>
Total equity	73,431	72,140	1.8%
Net assets per share attributable to equity shareholders of the parent company (RMB)	1.70	1.68	1.7%
Core solvency adequacy ratio	199%	258%	(59)ppts
Aggregated solvency adequacy ratio	199%	258%	(59)ppts
Embedded value of life and health reinsurance business	20,602	18,200	13.2%
Value of one year's new business after CoC	1,744	1,220	<b>43</b> .0%
Total investment assets	184,338	167,363	10.1%

Note:

1. Net assets per share is attributable to equity shareholders of the parent company

2. Assume the risk discount rate to be 10.5% for embedded value and new business value and the calculation is based on EV standards under C-ROSS regime developed by CAA and issued in Nov 2016